## HOW TO REGISTER FOR CARDLINK ONLINE




CardLink Online - where you can access your statements, fuel reports and current information linked to your CardLink cards online.

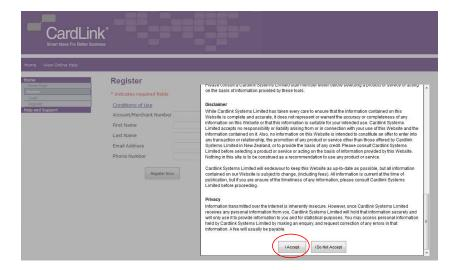
Setting up CardLink Online (CLO): This only applies if you are not already set up


Already set up with CardLink Online? Go directly to www.cardlinkonline.co.nz

**Step One:** Visit www.cardlinkonline.co.nz **Step Two:** Click Register on the left side menu



**Step Three:** Accept Terms and Conditions





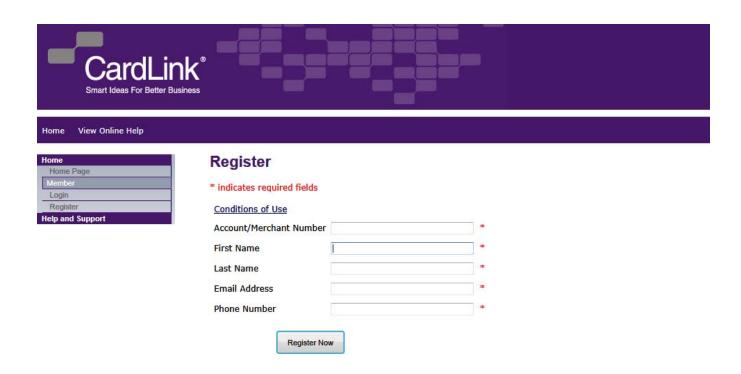








Step Four: Enter your details



**Step Five:** Click "Register Now" - Your application for registration will be processed during CardLink's normal business hours Mon - Fri 8am-5pm. An email will be sent to you to confirm your CLO (CardLink Online) login details.

